

## SPIRO® DUCTLINE

### This powerful Ductline offers the highest output with a minimum of floor space required.

As standard it's delivered with the Spiro® state-of-the-art control system. This high performing Ductline has a fully hydraulic drive system which offers maximum force, strength and endurance.

#### **Unique Features:**

- Touch screen controller with genuine Spiro® user
- Programs for L-sections, U-ducts, fully wrapped ducts or plain sheet
- Z-Profile (Trapez-Profile and bead as option)
- Fully hydraulic feeding, shear and folding unit
- Stand-alone encoder for higher accuracy
- Smallest footprint in the industry

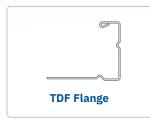


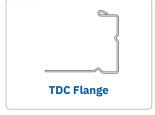
>> Unique modular approach to boost your Spiro® Ductline into a fully automatic rectangular duct forming line with integrated flanges – expand gradually or at once, you decide.




## INTEGRATED FLANGE OPTIONS











# **UNIQUE MODULAR SYSTEM**

#### Configurable to your own needs





**Sheet Selector Unit** 







**Automatic Roller Shear Slitting Unit** 















rated Flange System

Unique Modular Solution Compact or Fully Integrated – You Decide. Future Module Integration Always Possible Latest Spiro® Technology.